# IDEX Biometrics Investor Presentation



November 12, 2020

### **Disclaimer**

This presentation includes forward-looking information and statements that are subject to risks and uncertainties that could cause actual results to differ. Such forward-looking information and statements are based on current expectations, estimates and projections about global economic conditions, the economic conditions of the regions and industries that are major markets for IDEX Biometrics ASA (IDEX) and its subsidiaries. These expectations, estimates and projections are generally identifiable by statements containing words such as "expects", "believes", "estimates" or similar expressions. Important factors that could cause actual results to differ materially from those expectations include, among others, economic and market conditions in the geographic areas and industries that are or will be major markets for the IDEX businesses, market acceptance of new products and services, changes in governmental regulations, interest rates, fluctuations in currency exchange rates and such other factors as may be discussed from time to time. Although IDEX believes that its expectations and the information in this presentation were based upon reasonable assumptions at the time when they were made, it can give no assurance that those expectations will be achieved or that the actual results will be as set out in this presentation. IDEX Biometrics ASA nor any other company within the IDEX Group is making any representation or warranty, expressed or implied, as to the accuracy, reliability or completeness of the information in the presentation, and neither IDEX Biometrics ASA, any other company within the IDEX Group nor any of their directors, officers or employees will have any liability to you or any other persons resulting from your use of the information in this presentation. IDEX Biometrics ASA undertakes no obligation to publicly update or revise any forward-looking information or statements in this presentation.



### **IDEX Biometrics**

Next evolution of payment cards



Lower fraud

Identity protection

Top of wallet

Low cost

More convenient



## **Investment Highlights**

### Massive Addressable Market

- 22B payment cards in circulation and 5B new cards issued every year (1)
- Contactless cards have accelerated significantly; >75% of EU transaction now contactless, >50% of Americans now using contactless payment cards
- USD 2B+ biometric payment cards by 2024; 200% plus CAGR for biometric payment card shipments

## Large-Scale Certification

- First certified and commercially ready cards delivered in Q1 2020
- Certification with China UnionPay and one other global payment network (EMVCo® certified)
- Both platforms represent 70% of all global branded payment cards

## Sales and Pipeline Momentum

- Europe: Orders from several customers received
- Asia: Certifications achieved, and production orders received
- Other: USD 6M contract with financial markets data provider, first production orders delivered in 2020

## Defensible IP / Technology

- TrustedBio: full system solution enables highest performing and lowest cost cards in the industry
- 200 plus patents granted or pending patents
- Full EMVCo® certified on card level as well as component level

## Highly Experienced Management

- Accomplished executive team with experience bringing new technologies to market
- Management and board with significant experience managing public companies



## Recent Highlights

- Commercial momentum accelerating with issuers and banks for biometric payment cards
  - Covid-19 rapidly accelerating contactless payments
  - Multiple new orders from new integrators and geographies suggest broad demand
- Payment card market
  - Production orders from a Tier 1 global payment card manufacturer
  - Large volume order from Zwipe
  - Volume orders from: Hengbao, one of the largest smart card companies in China
  - Design wins and orders from new global card manufacturers
- Other markets
  - Production shipments ongoing to the large IT and financial services customer
  - Volume production orders for both current and next generation products from customer in Korea
- Banking industry executives added to the board of directors and strategic advisory committee
- Filed registration statement with US SEC to dual list on the Nasdaq



## PAYMENT CARD MARKET



### **Consumer Benefits**

### Security



- Eliminates lost/stolen, friendly fraud
- Identity protection
- Fully encrypted, resistant to logical attacks
- Peace of mind



#### Convenience

- Fast, simple, secure transactions
- Hygienic, "touch-free" payments; no pins, battery anxiety or connectivity issues



### **Prestige**

- High "cool factor", like metal cards
- Differentiated, high-technology payment cards consumers will pay for





## Bank/Issuer Benefits

**Drivers** Benefits

Example: 1 million card portfolio converted to biometrics

<b>a</b>	Prevention / elimination of Lost & Stolen and Friendly Fraud	• Estimated benefit range \$1.2 - \$2M per annum
	Incremental revenue Replacement of cash transactions	• Estimated benefit range \$400K - \$1M per annum
	'Top of Wallet' effect	• Estimated benefit range \$1.2M - \$2.4M M per annum
	Account growth effect	• Estimated benefit range \$1M - \$2M per annum
(\$\$\$)	Monetizing the card value added -> incremental card fee	<ul> <li>Direct income – e.g. incremental card fee of 1\$ / card / month leads to \$12Mio per annum for 1 million cards</li> </ul>

Estimated net cash benefit flow range \$8 Mio \$16 Mio per annum



Note: The business case is market and Issuer dependent - it needs to be established and tuned in light of business parameters relevant to individual Issuers



## Market Trends – Very Positive



### COVID:

Contactless limit increased in 31 countries.
As of April 75% of all Mastercard Transactions in EU were contactless (source: Mastercard)



**Contactless mandate**All EU payment terminal
Contactless from 12/19



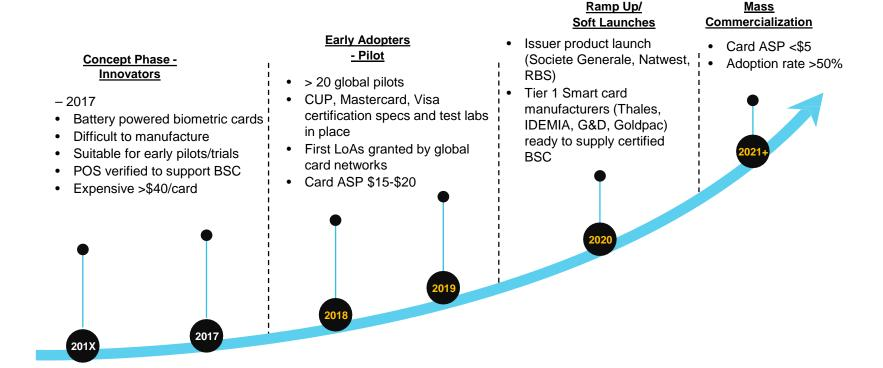
Strong Customer Authentication: Mandated in EU and taking effect starting in 2020/2021



CUP, Mastercard and VISA have specifications, process and multiple certified test labs ready for biometric card certification testing



## Market activation milestones



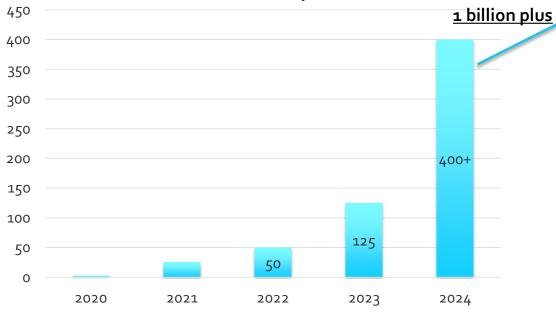
Mass



## **Payment Cards - a Very Large and Growing Market**

22 billion payment cards in circulation and growing to over 29 billion by 20231

~5 billion new smartcards issued annually



Projected number of biometric payment card shipments (millions of units)

- Payment cards projected to continue strong growth
- Contactless growing even faster driven by:
- Covid-19 and touch-free
- Ease of use
- Fast authentication speeds
- Biometrics add <u>security</u> and convenience
- Infrastructure already in place
- Removes contactless limits
- Helps issuers remain top of wallet



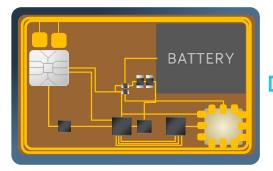
## PRODUCTS AND TECHNOLOGY



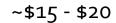
## **Lowering Manufacturing Complexity and Card Cost**

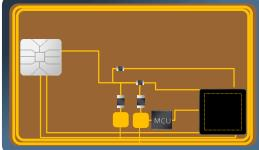
TrustedBio™ yields cost, performance, and reduced manufacturing complexity

\$40+

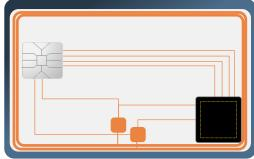












~\$5

#### FIRST GENERATION CARD

- Battery/supercapacitor
- Complex and expensive flexible PCB (MCU, companion chip, basic PMU)
- Complex embedding (12+ connections to sensor)

### **CURRENT GENERATION CARDS**

- No battery or supercapacitor
- Simplified flexible PCB with discrete components (MCU, PMU)
- Improvement of manufacturing/ACF Compatible

### IDEX TrustedBio™ CARDS

- Fully Integrated, Improved Performance
- Passive inlay, copper-wire compliant
- Stabilized manufacturing process (4 or 8 pads)



## IDEX's Optimized Biometric System-on-Chip Advantage

### Features:

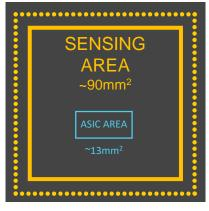
- · Large sensor area
- Image capture
- MCU: image processing and feature extract
- PMU: Energy harvesting and power management

### **Additional Costs:**

+ SE: \$0.50-\$1.50 + Mfg cost: \$~0.50

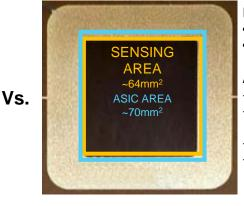


IDEX off-chip BSoC



ASP: ~\$3.50

### Competitor Silicon Sensor



### **Features:**

- · Limited sensor area
- Image capture only

### **Additional Costs:**

+ MCU: \$1.50-\$2.00

+ FPCB/PMU/passives/

assembly: \$3.50-\$4.50 SE: \$0.50-\$1.50

Mfg Costs: \$2.00-\$3.00 ~\$7.50-~\$11.00

~\$5.50

Resulting card cost: ~\$5.00 \$15-\$20



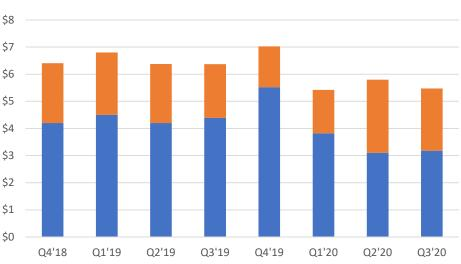
## Strong Operating Leverage in Financial Model

### Fabless semiconductor model:

- Complete solution including ASIC, Sensor, and Biometric Software
- 50%+ gross margins and stable opex at scale
- 30% operating margins at scale

### Stable operating expense model

### Cash Operating Expenses<sup>1</sup> in USD (millions)



<sup>1</sup>Cash Operating Expenses is operating expense excluding stock compensation and development inventory and intangibles reserve related to a discontinued product in Q4 of 2019



## **Investment Highlights**

**Massive Addressable Market** 

**Large-Scale Certification** 

**Sales and Pipeline Momentum** 

**Defensible IP / Technology** 

**Highly Experienced Management** 



## Thank You

